

Ophthalmology Is Our Singular Focus



R&D Day 1 Santen's Contribution to Ophthalmology

Global R&D Santen Pharmaceutical Co., Ltd.

July 12th, 2019





Santen's Contribution to Ophthalmology

Introduction of Ophthalmology and Santen's Contribution Santen's Research and Development



Santen's Future R&D

Long-term Perspective of Ophthalmology Santen's R&D approach



Santen's Values and Mission Statement

Values



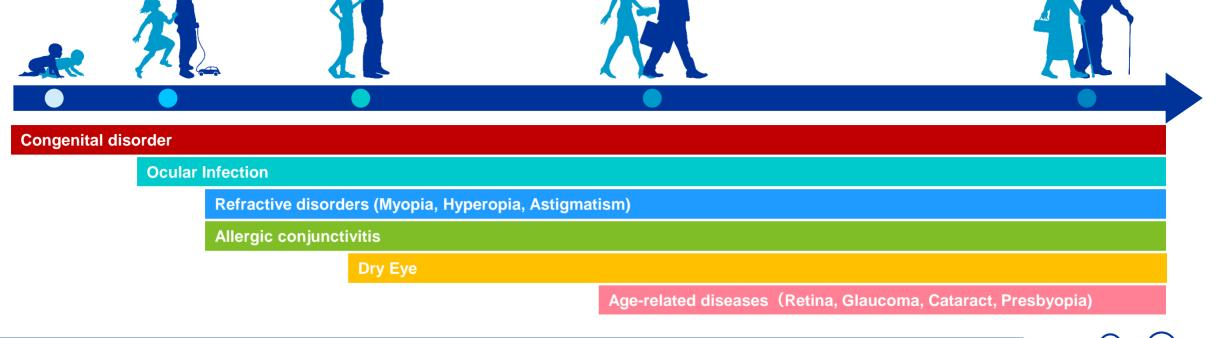
"Exploring the secrets and mechanisms of nature in order to contribute to people's health" Santen's original interpretation of a passage from chapter 22 of *Zhongyong (The Doctrine of the Mean)* by Confucius.

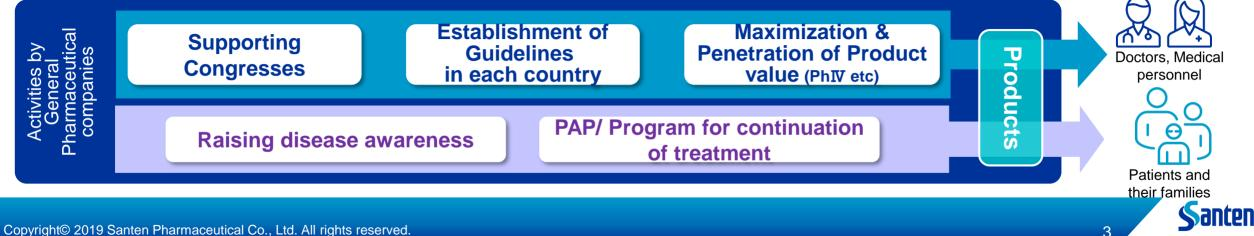
We think carefully about what is essential, decide clearly what we should do, and act quickly.

Mission Statement By focusing on ophthalmology, Santen develops unique scientific knowledge and organizational capabilities that contribute to the well-being of patients, their loved ones and consequently to society.



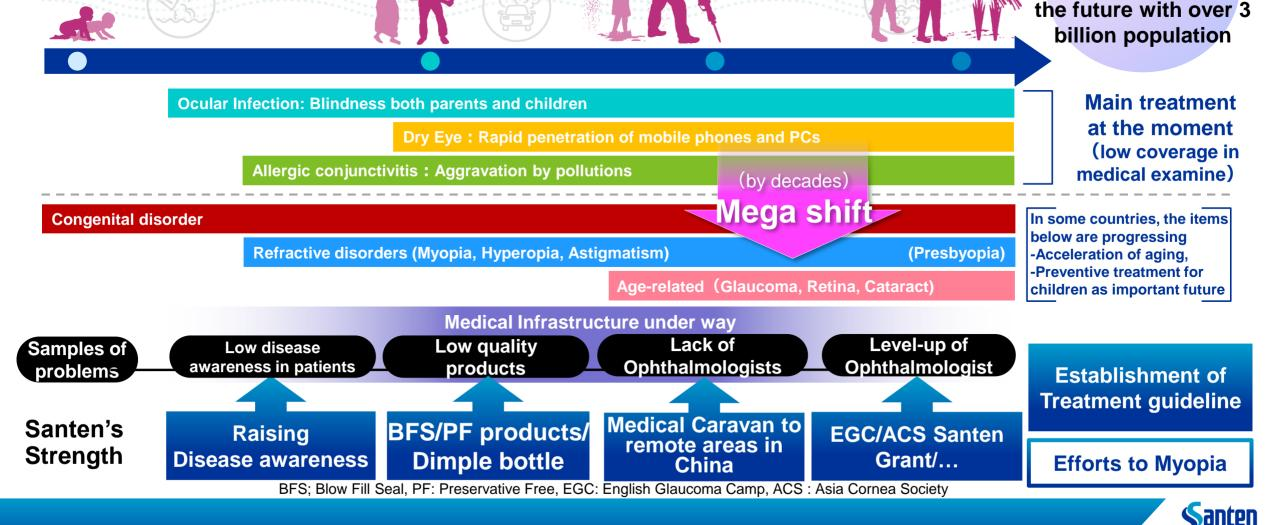
Genericized "Life of Vision" in the framework of "Global market"



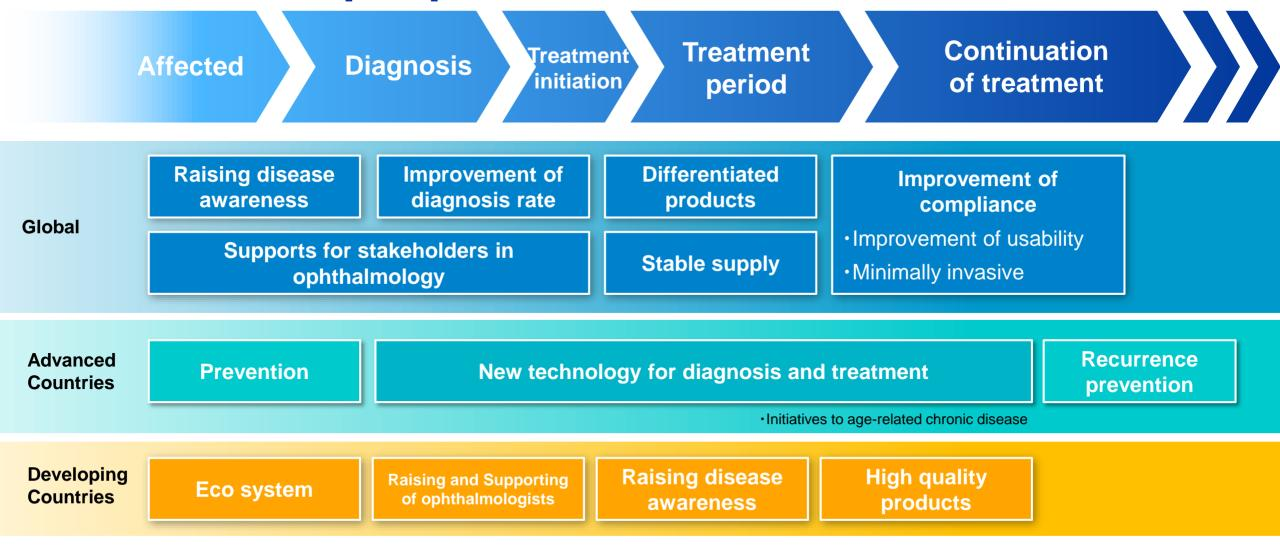


Our original activities in Asia led Santen to No.1 in important markets -*Up to* and *From* today-

Huge economic area at the moment and in



Santen's business activities aiming to protect "Life of Vision" of people around the world





5

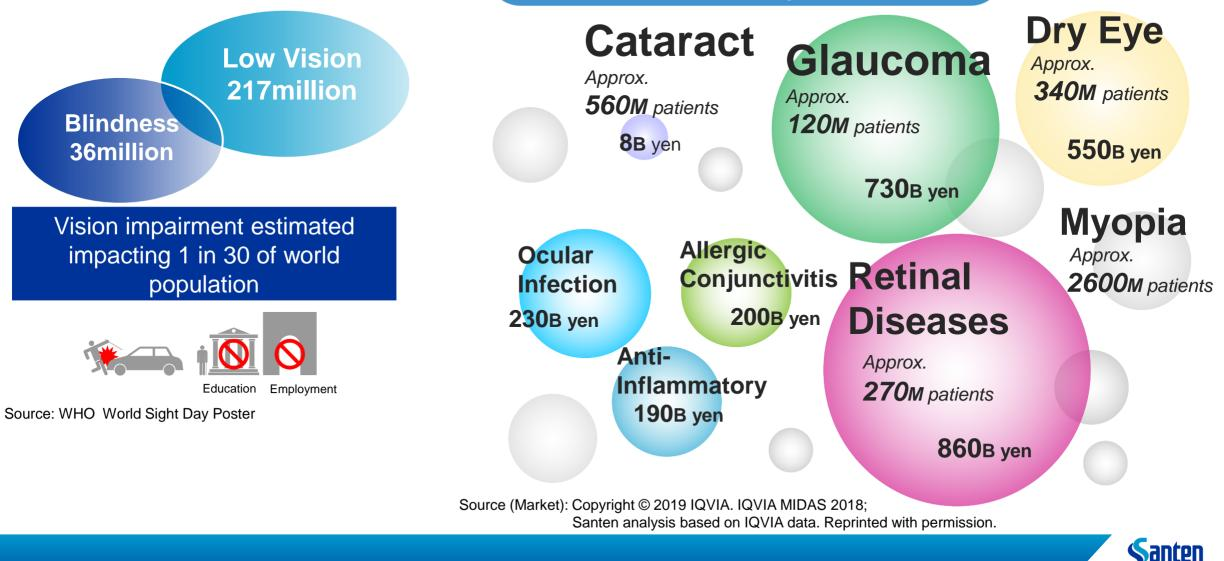
Basic Policy on Santen R&D



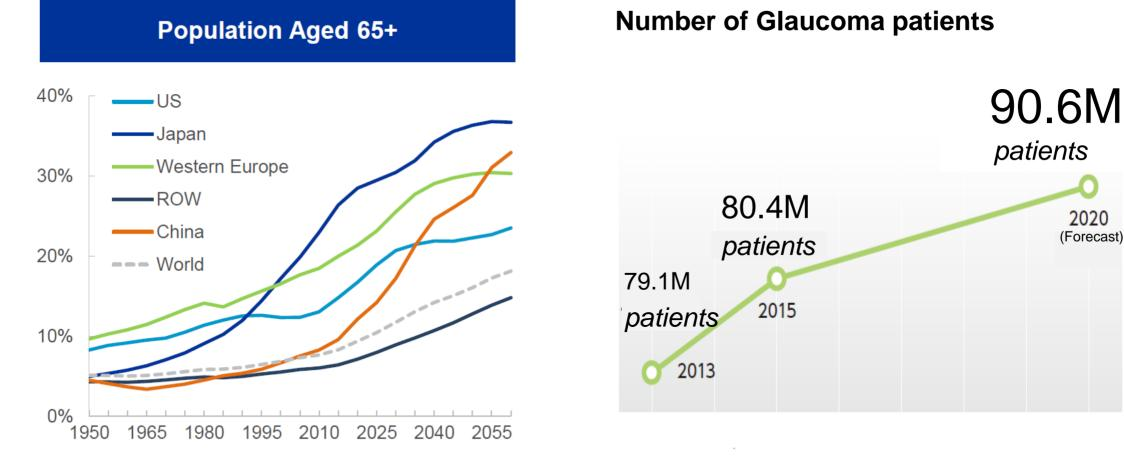
6

Protect the Sight of People Around the World

Ophthalmic market (2018) and number of patients



Problem of Eye Disease Becoming Larger as the World Population is Aging

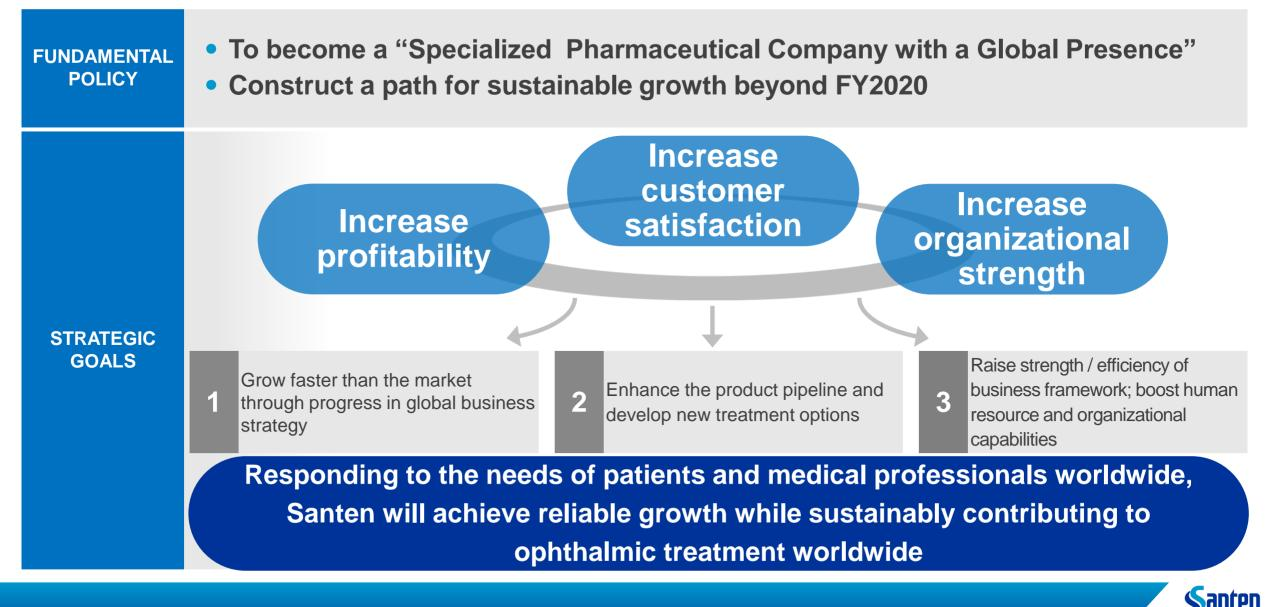


Data Source: United Nations, World Population Prospects: 2015 Revision

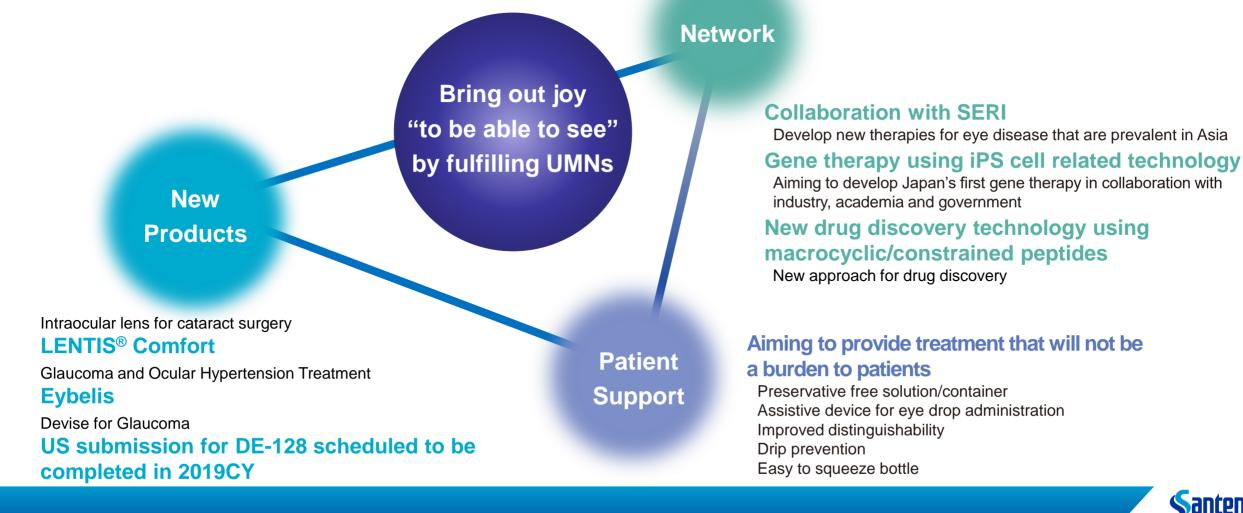
Data Source: Market Scope; Santen analysis



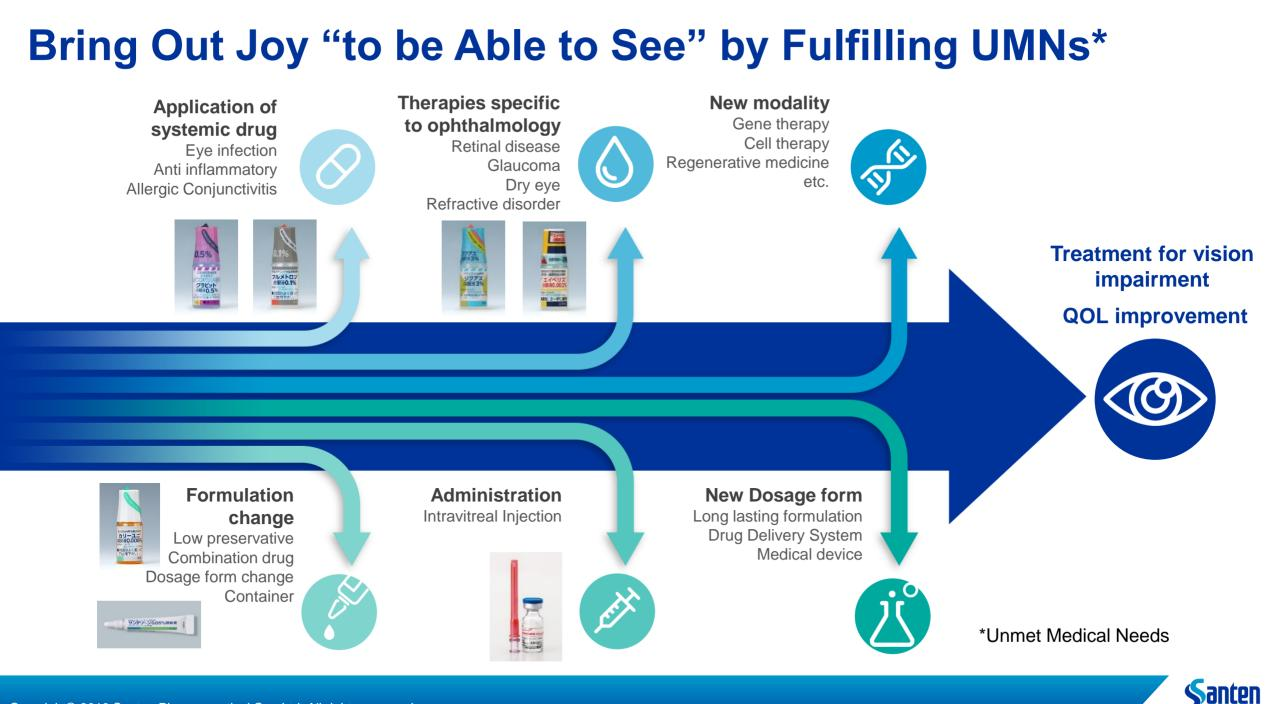
MTP2020 Fundamental Policy and Strategic Goals



Pursue development of much needed medical products, devices, information services by leveraging global R&D network



Santen



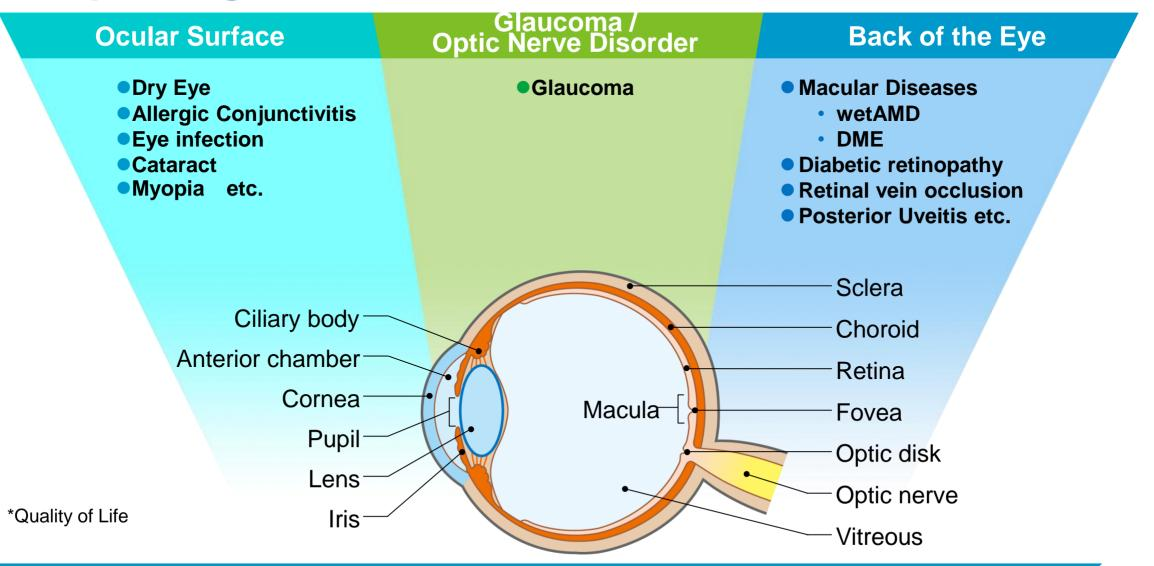




Overview of Eye Diseases



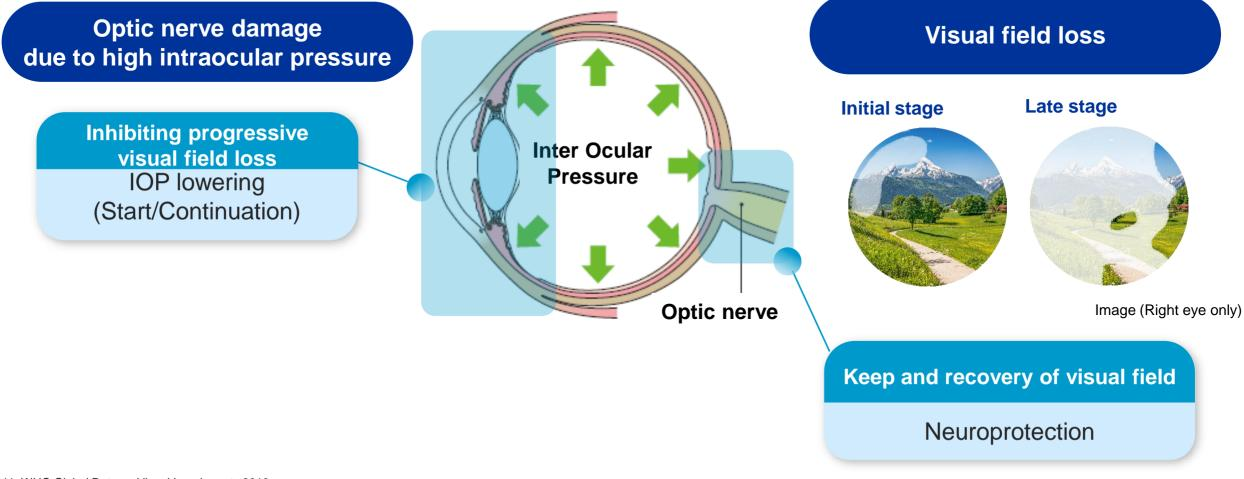
Conducting R&D Specific to Ophthalmology to Contribute to Improving QOL* in Patients Around the World





Glaucoma: Preserve Visual Field by Lowering Intraocular Pressure

The No.2^{*1} cause of blindness in the world, No.1 in Japan^{*2}



*1: WHO Global Data on Visual Impairments 2010
*2: Morizane et al, Japanese Journal of Ophthalmology, January 2019, Volume 63, 26–33

Santen

15

Glaucoma: Respond to the Diverse Needs with Extensive Product Line

チモプトールル 御湯の 5%

PRESERFLO"



Efficacy

Evbelis

0.002%

0.0015%

Stronger IOP lowering agents Supporting to non responders

Safety

Reduction and avoidance of adverse reactions Reduction of invasiveness and complications of surgery

Usability Improve compliance Reduce Patients' burden (Easy to drop)

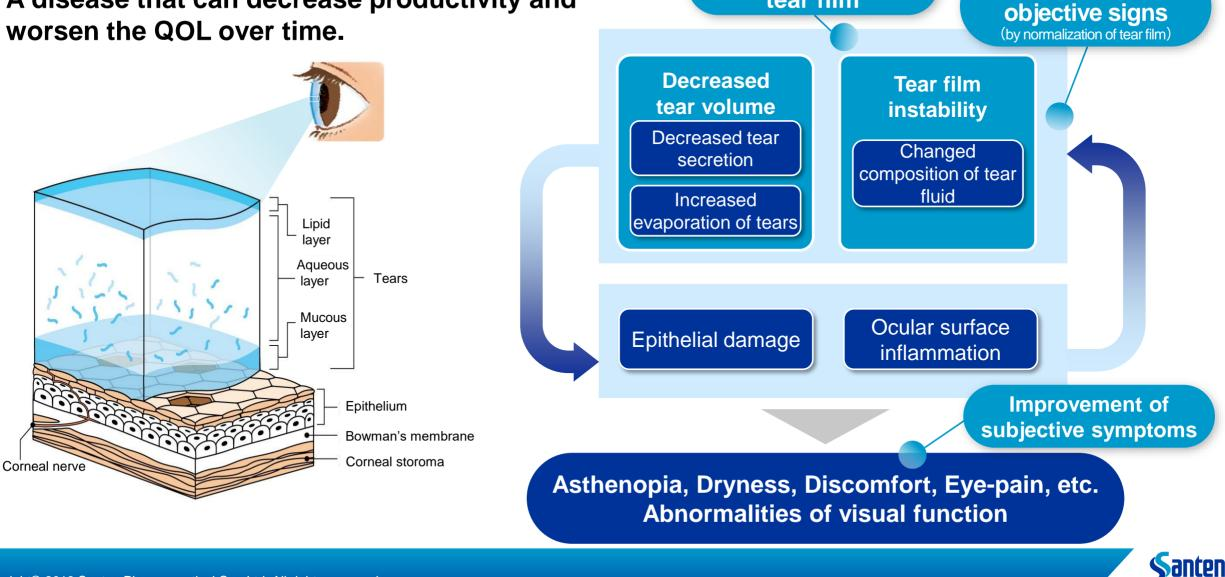
16



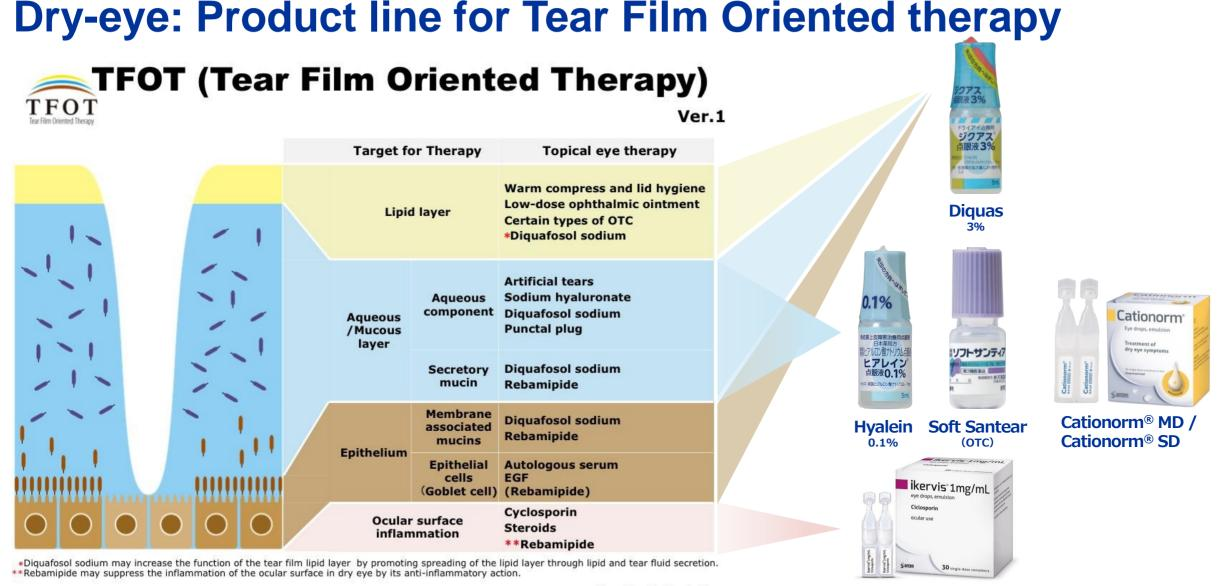
Removes a part of trabecular meshwork and creates the drainage route for aqueous humor. e.g. Trabeculectomy

Dry-eye: Improve Condition by Targeting Causative Mechanism Normalization of **Improvement of**

A disease that can decrease productivity and worsen the QOL over time.



tear film



Supervision: Dry Eye Society

Ikervis®

18

Santen

Allergic Conjunctivitis: Provide Treatment to All Patients from Mild to Severe

Improvement of アレジオン 御歌 0.05% アレジオン 会談 夜 0.05% main symptoms at / ögondroppar 40 mg/r アレギサー川 Anti-histamine ophthalmic solution Itching Chemical mediator release inhibitors Alegysal Alesion Lecrolvn[®] SD Hyperemia / edema 0.05% 0.1% Improvement of Verkazia[®] 1 mg/mL main symptoms Ciclosnori フルメトロン Anti-inflammatory Ocular use ophthalmic solution 120 single-dose contai Flumetholon 0.1% **Papilock Mini** Verkazia® 0.1% Cogan Collection, NEI/NIH * For vernal conjunctivitis Improvement of safety and usability **BAK** free **Reduce dose frequency** Reduce dose frequency 4 times/day times/day

Ocular Infection: Introduce Wide Range of Product Line to Emerging Countries

Eye mucus, Hyperemia, Edema, Foreign body Mass (Sty, etc.)



Glare, Tears, Eye pain Ulcer, Suppuration

Antibacterial

 $\langle (\Theta)$

Basic treatment with antibacterial agent Depending on the type of bacteria, using ophthalmic ointment and oral medicine





Ecolicin ophthalmic ointment

エコリシン眼軟膏



Tarivid ophthalmic ointment

Antiviral

Antiviral ophthalmic solution Antiviral ophthalmic ointment

Zovirax ophthalmic ointment

ゲビラックス 該款者3% アシクロビル 該款音 日

1.5%

クラビット

●滤光保留

Cravit

1.5%

Improvement of main symptoms

Anti-inflammatory ophthalmic solution



0.1%

0.1%

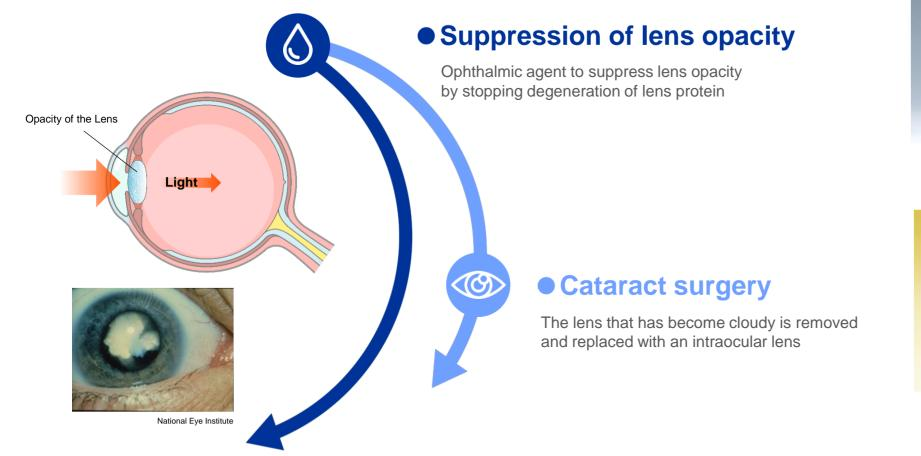


Santeson ophthalmic ointment



Cataract: New Concept Intraocular Lens

51% cause of blindness in the world^{*1}. Affects all over 80 years old.^{*2}





Kary Uni 0.005%



Lentis Comfort®

21

Santen

*1: WHO Global Data on Visual Impairments 2010 *2: 科学的根拠 (evidence) に基づく白内障診療ガイドラインの策定に関する研究 2002

Myopia: Aim to Develop and Provide the World's First Treatment

Retina

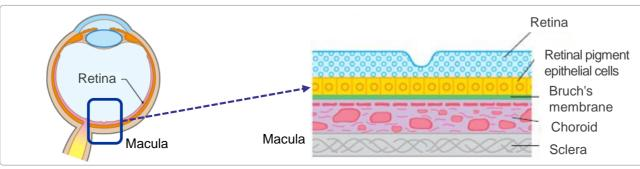
27% of the world population is estimated to have myopia^{*}. Forecast to increase in the future.

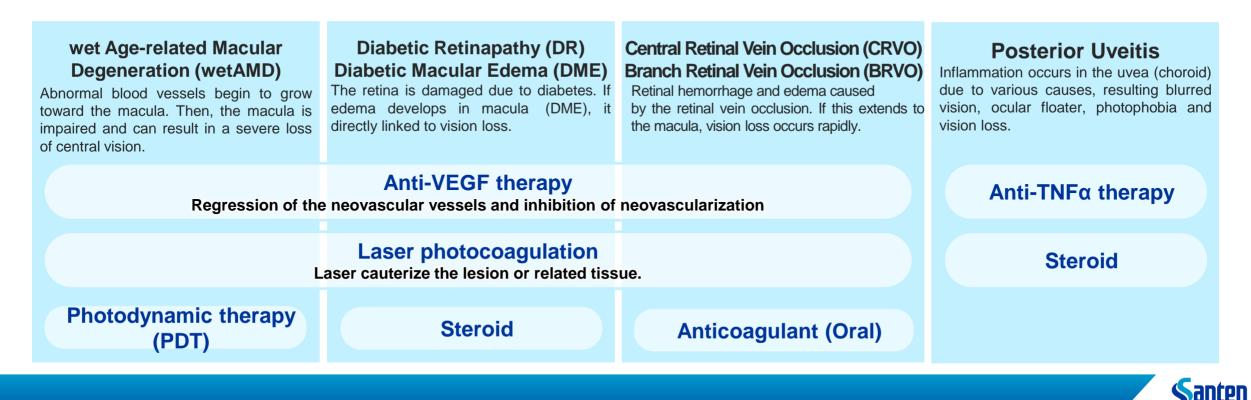
Suppression of the axial length elongation **Treatment of the** cause of vision loss Low dose atropine light rays form a focus point in front of the retina Regression of neovascularization (Anti-VEGF therapy) **Axial length growth** Vision Correction Eye glasses, Contact Pathologic lenses, LASIK myopia Vision loss

*: IMPACT OF INCREASING PREVALENCEOF MYOPIA, Report of the Joint World Health Organization

22

Retina/Uveal Diseases: Aim to Provide Better Treatment Option



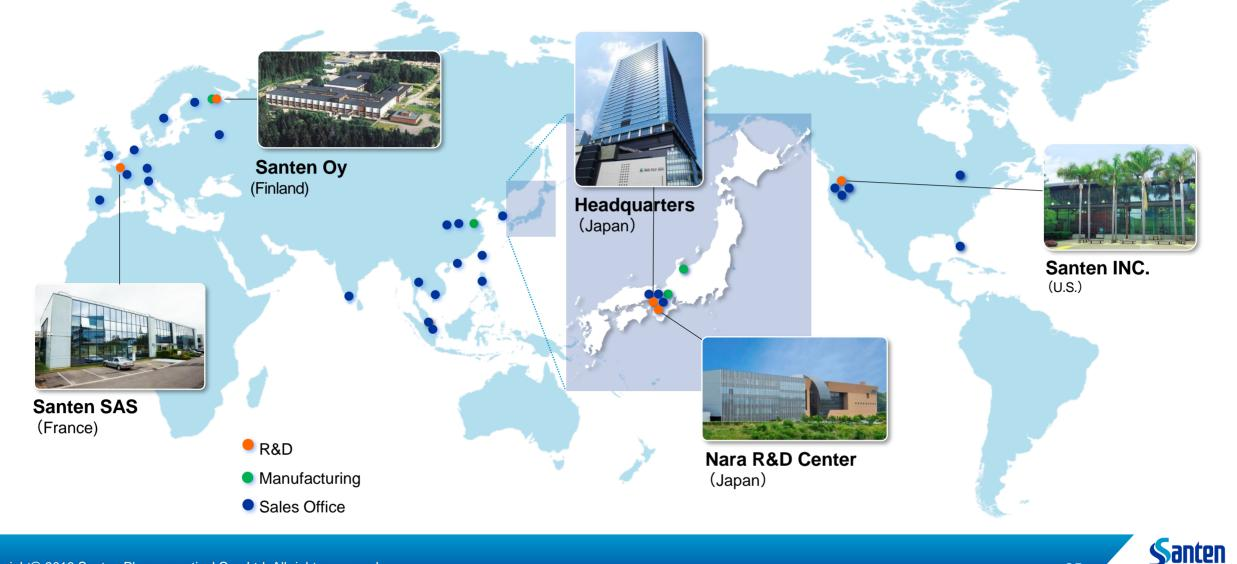


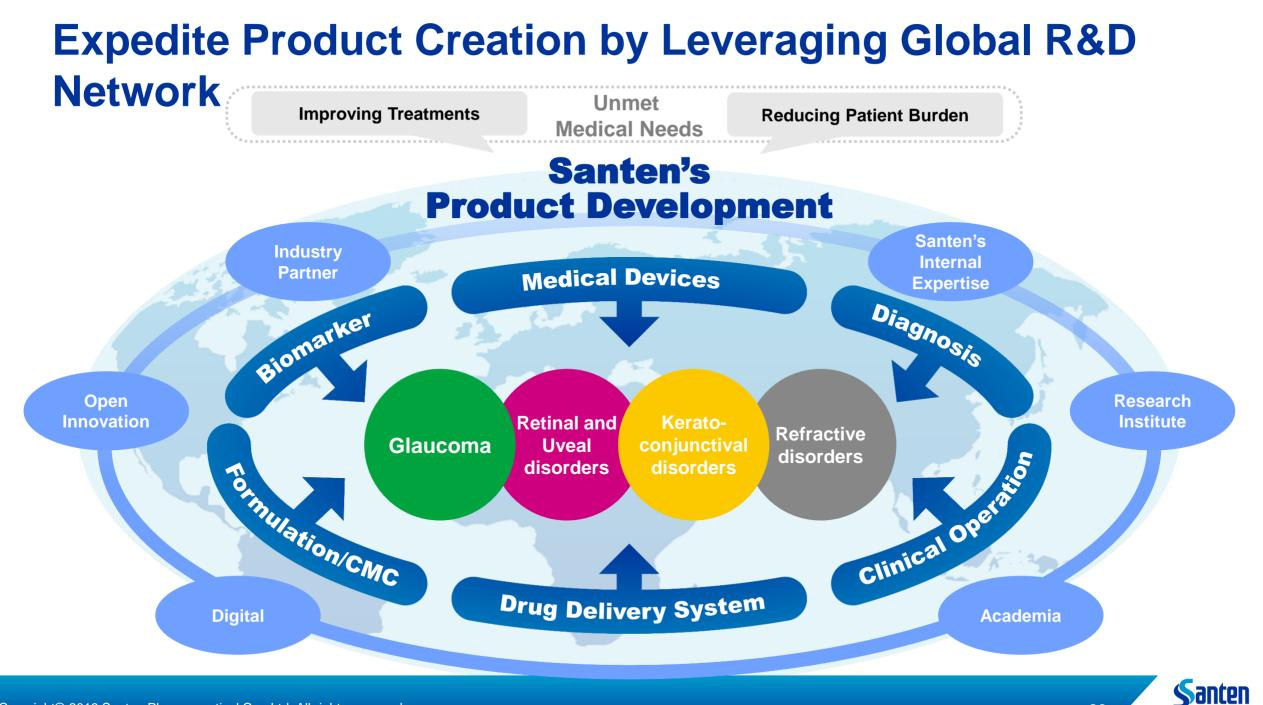
Global R&D Network and Expedite Product Creation



Santen's Global R&D Network

Addressing global unmet medical needs by networking around the world.





Copyright© 2019 Santen Pharmaceutical Co., Ltd. All rights reserved.

Network Product Development



Expanding Partnerships globally











27







Enhancement of clinical evaluation technology Banking of clinical samples



Translational research in the narrow sense

Validation of MOA in human Analysis of pathology Basic research Clinical epidemiology, Pharmacoepidemiology, Proteomics, Genomics

> Clinical data analysis Analysis of biospecimen



28

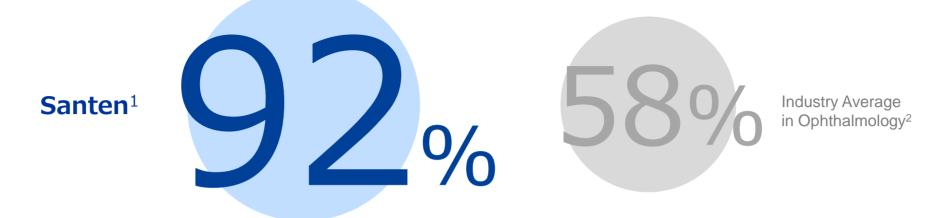
*Probability of Technical Success

Clinical Development that are Fast and Have Higher Success Rates

• Speed of clinical trials DE-117 clinical trials (Glaucoma)



Phase 3 success rates in ophthalmology



1. Internal analysis in 2006-2018

2. Clinical Development Success Rates 2006-2015, Bio, Biomedtracker, Amplion, 2016



29

llinica

Operation

Pharmaceutical Development



30

Innovative Pharmaceutical Development to Meet Customer Needs



 Improve usability

 Continuous treatment by improving adherence and compliance

 Ophthalmic Solution for the second s

Easy-to-use bottle

Develop easy-to-use bottle for everyone including elderly



31

Copyright© 2019 Santen Pharmaceutical Co., Ltd. All rights reserved.

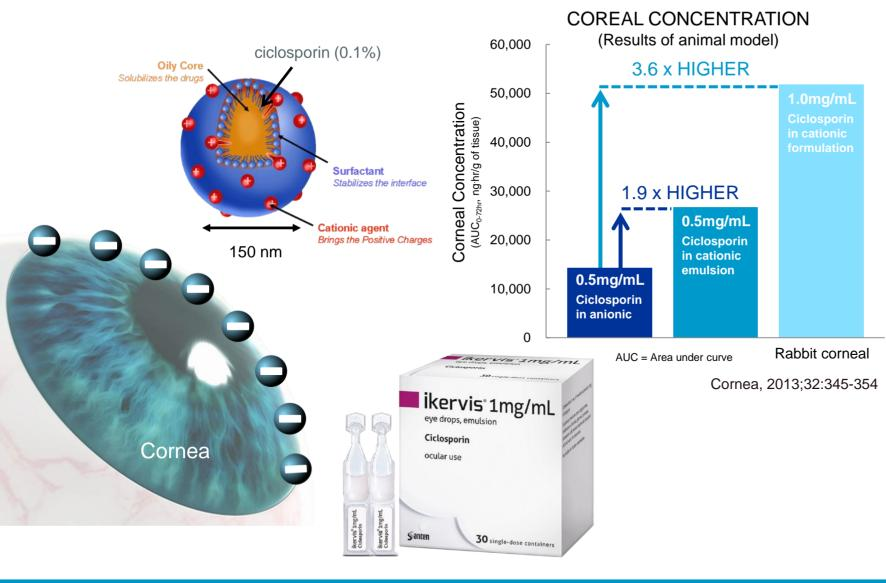
Less frequency

Reduce complexity by using

many of combination

Reduce frequency of instillation

Less frequency: Reduce Patient Burden





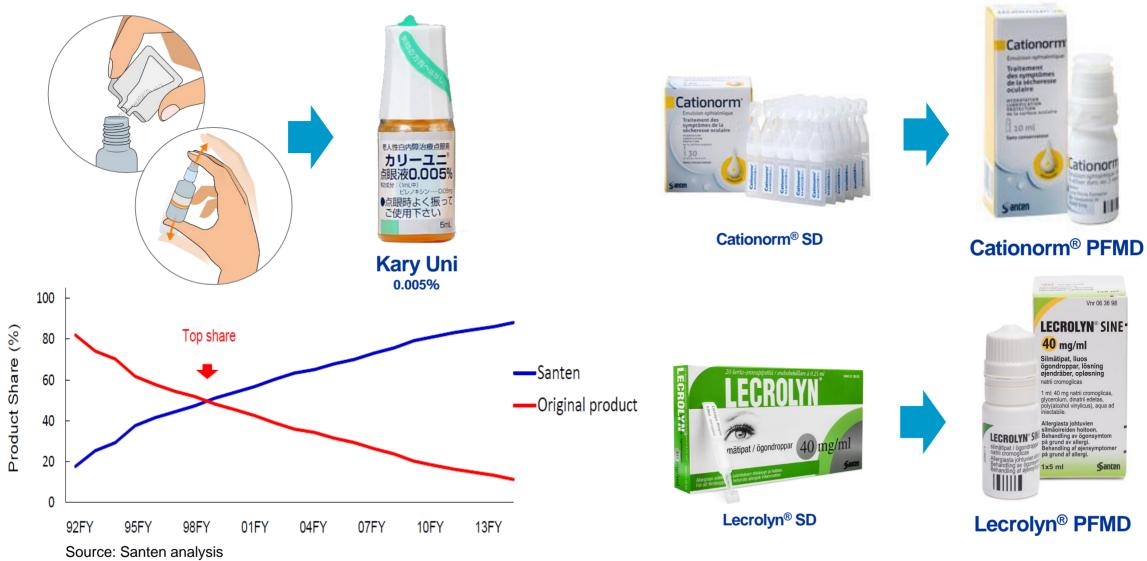
32



Formulation/

Improve usability: Support Patients' Adherence to Treatment





33

Santen

Ophthalmic Solution with High Safety: Prevent Treatment Withdrawal



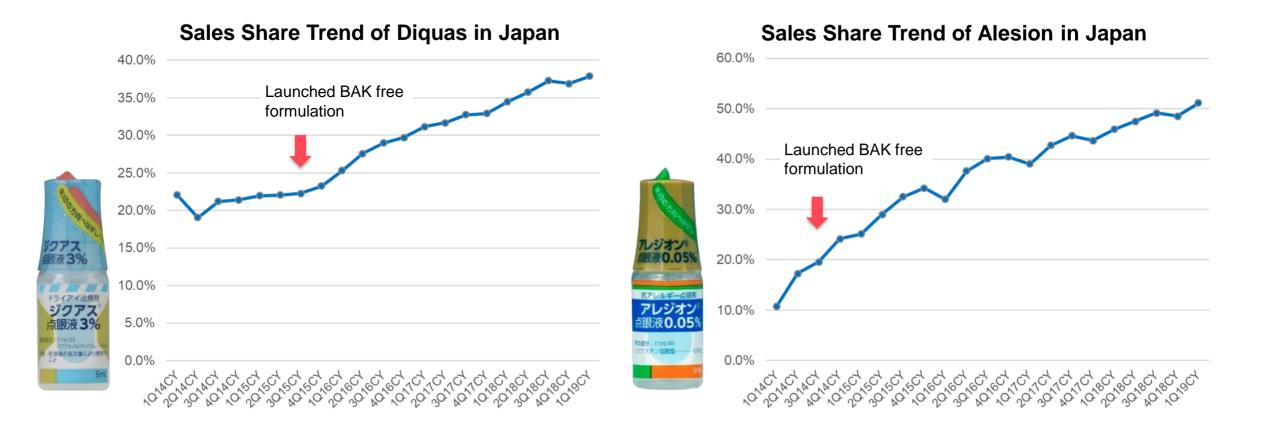




34

Ophthalmic Solution with High Safety: Promote Continuous Business Grow





Source: Copyright © 2019 IQVIA. IQVIA MIDAS 2014/1-2019/3; Santen analysis based on IQVIA data. Reprinted with permission.



35

"Dimple Bottle" was Developed by Bringing in Voice of Patients























SANTEN R&D: VANGUARDS OF VISION



R&D Leadership Members



Naveed Shams

Senior Corporate Officer & CSO, Head of R&D Division



Reza Haque

Senior Vice President, Head of Biomedical Strategy & Research



Kenji Morishima

Corporate Officer, Head of Pharmaceutics & Pharmacology Representative, Asia R&D



Peter Sallstig

Senior Vice President, Head of Product Development



Takeshi Matsugi

Head of R&D Strategic Operations

